

MANAGING INTEGRATION WORKPLANS

Version 20.1



Upon completion of this Webinar, participants will be able to better understand, navigate and utilize the Activity Map's hierarchy, dates, key features, and other critical information.

Objectives

- Upload project management plans (Package)
- Explore Devensoft's dates and the impact on the status of Activities
- Manage team members
- Apply shortcut buttons to Activities
- Apply Filters to view and export data
- Easily export and import data

Agenda

Topic

- Module 1 Adding Project Plans
- Module 2 Activity Map Tour
- Module 3 Activity Map Hierarchy
- Module 4 Adding Data
- Module 5 Dates and Status Indicators
- Module 6 Managing Your Team
- Module 7 Filtering Data
- Module 8 Exporting and Importing Data
- Module 9 Question and Answer

Module 1 **Adding a Project Plan** Copyright 2012-2020 – Deven Software LLC

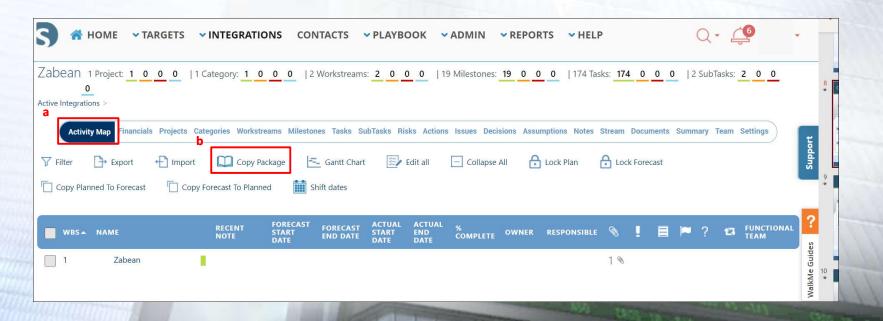
Copy Package



1. Open an Integration.

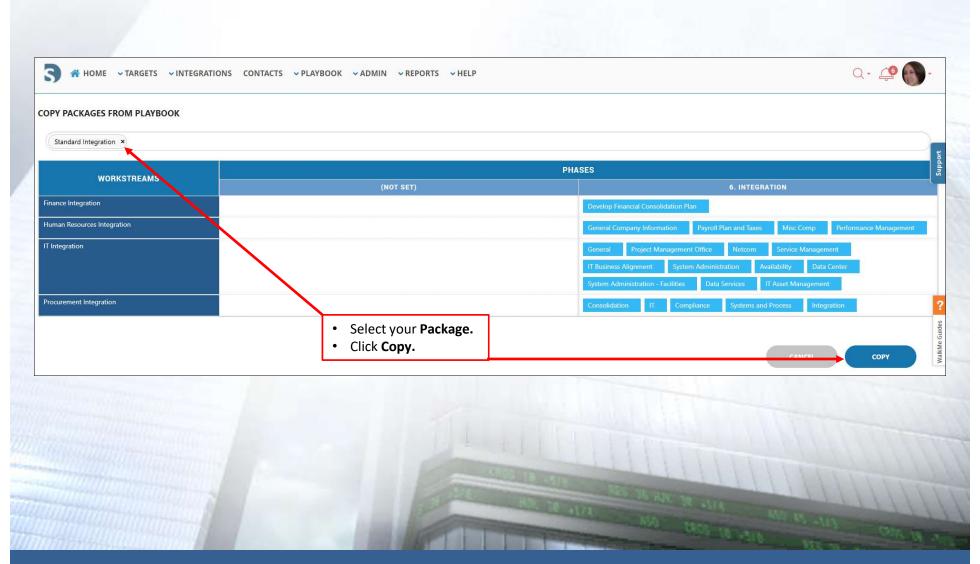
2. Select Copy Package:

- a. Navigate to the Activity Map.
- b. Select Copy Package.



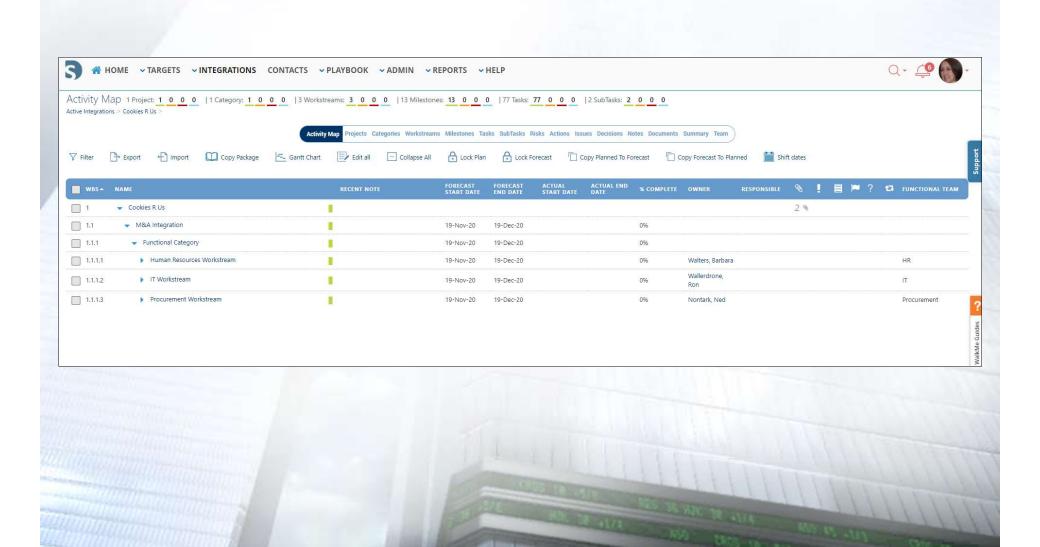
Copy Packages From Playbook





M & A Integration Package

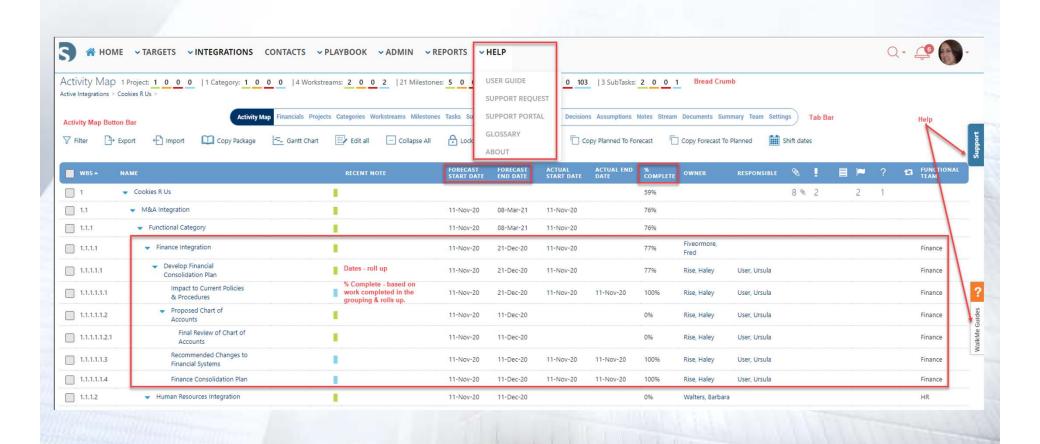


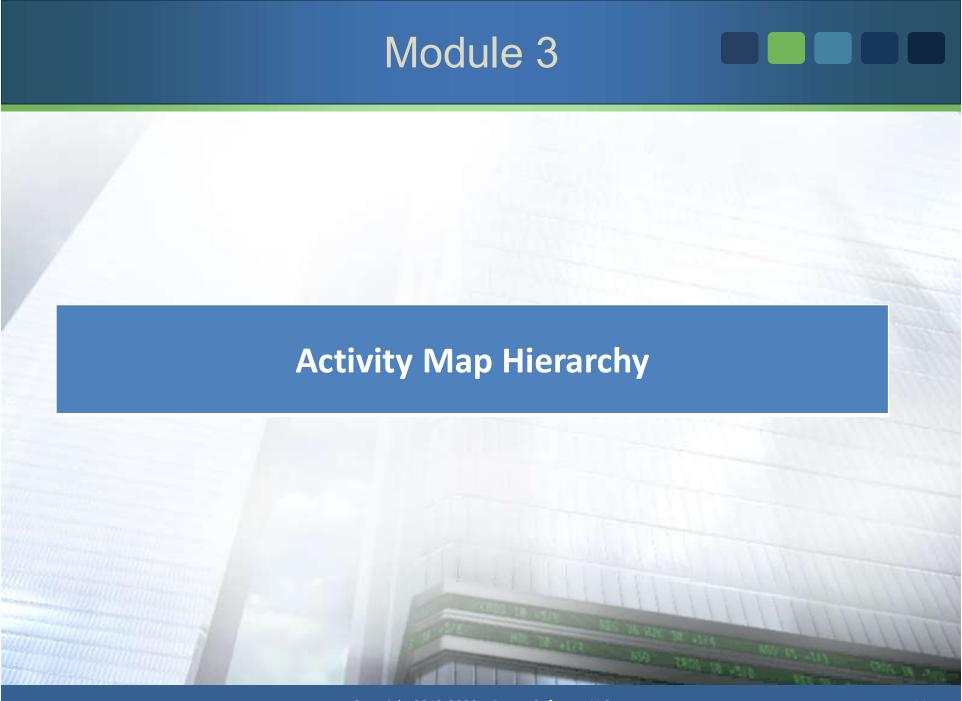


Module 2 **Activity Map Tour**

Activity Map – Key Areas

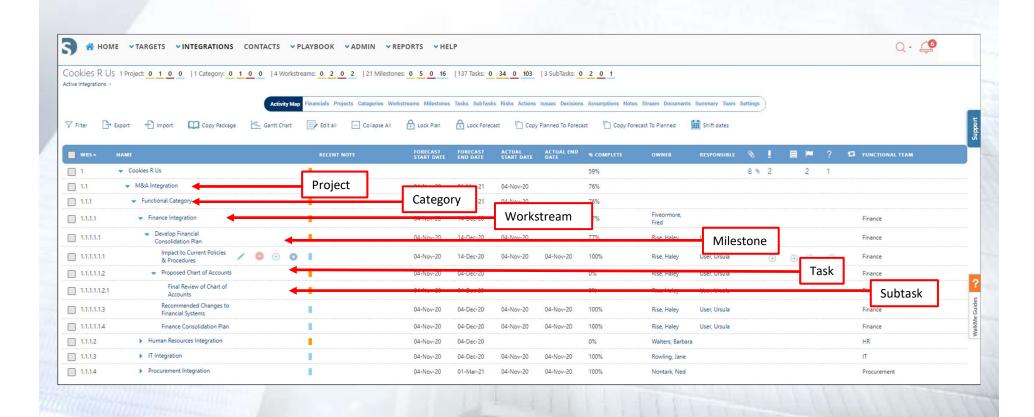






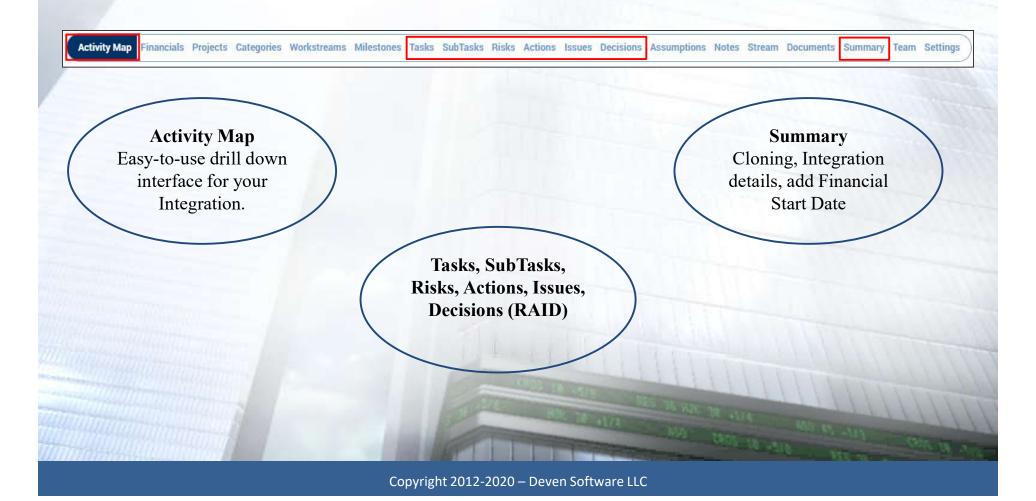
Integration – Activity Map Hierarchy





Key Integration Features

On the next few slides we will explore several features to manage your Integration.

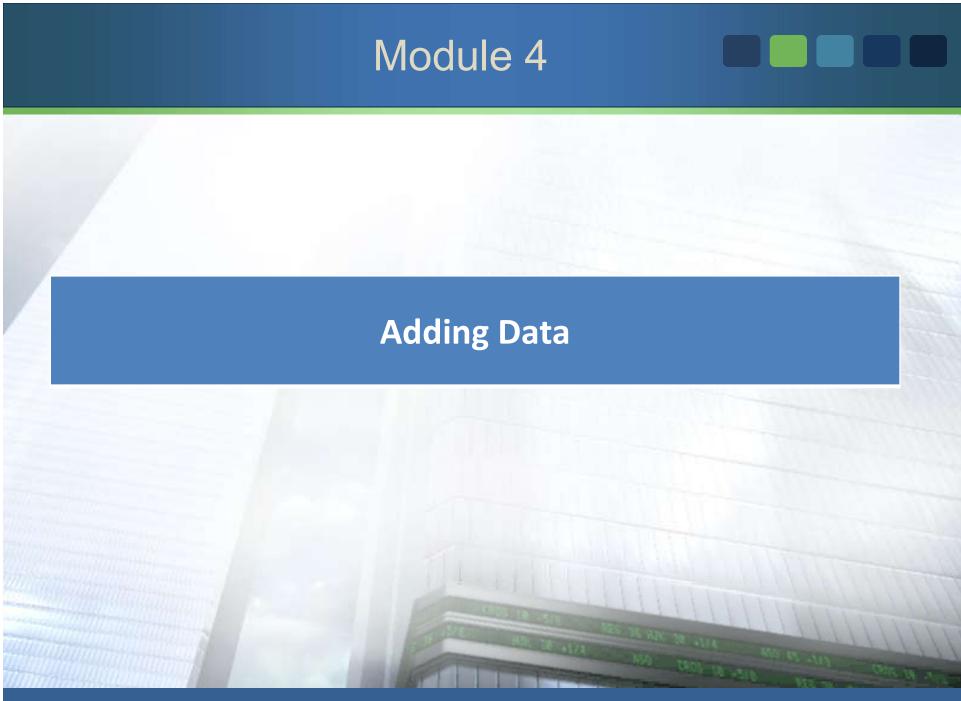


Key Integration Features



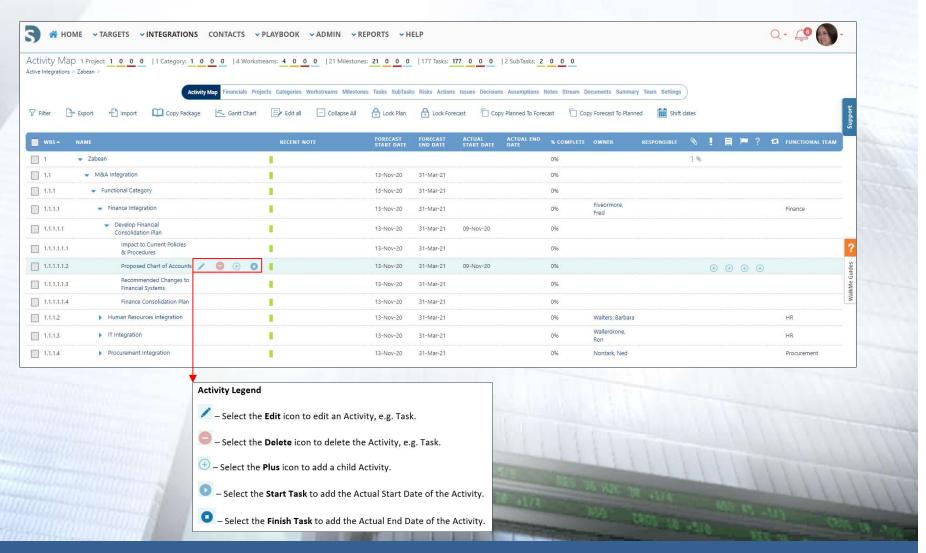


Filter	Allows you to search on selected data sets.	
Export	For large updates, export activity items to Excel and update.	
Import	Once items have been updated in Excel, import to Activity Map.	
Copy Package Choose packages from the Playbook to include in your Integration.		
Gantt Chart	A powerful, interactive feature to manage the project schedule.	
Edit all	Conveniently allows you to edit your data within the UI.	
Collapse All	Collapses ALL activities, displaying only the Integration title.	
Lock PlanPrevents future alterations by those without authority to do so.Lock ForecastPrevents future alterations to the Forecast date by those without authority to do so.		
		Copy Planned to Forecast
Copy Forecast to Schedules and dates may be easily transferred from the forecast, or baseline period to the plann Planned individually inputting that data for each activity within the Project, Workstream, Milestone, Task		
Shift Dates	if you're moving the entire project plan, adjust the start date.	



Updating Tasks





Module 5 **Dates and Status Indicators**

Devensoft Dates



Planned Start and Planned End Dates

- Baseline/budgeted dates which do not change
- Can be the same as Forecast Dates

Forecast Start and Forecast End Dates

An estimated date

Actual Start and Actual End Dates

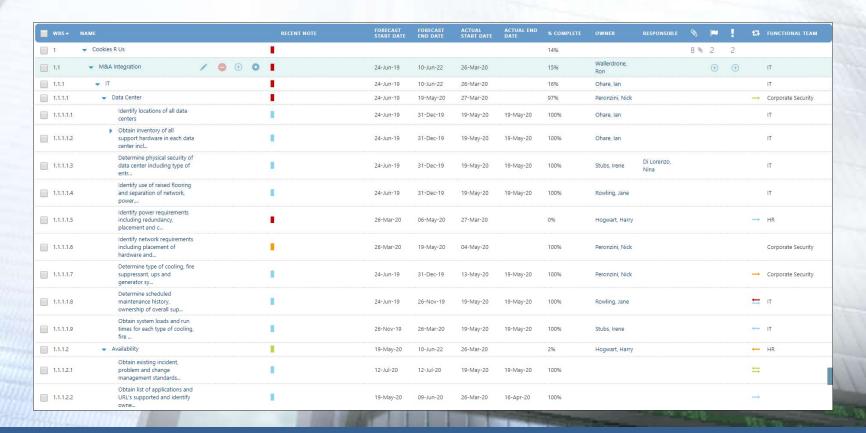
 Those tasks that have started and completed. Dates can be past or current dates but cannot be a future date.

Status Indicators



Status Indicators:

Orange – At-Risk Red – Delayed Green – On-Schedule Blue – Closed



Status Indicators



Color Status Indicator

Green = On Schedule

Orange = At Risk

Red = Delayed

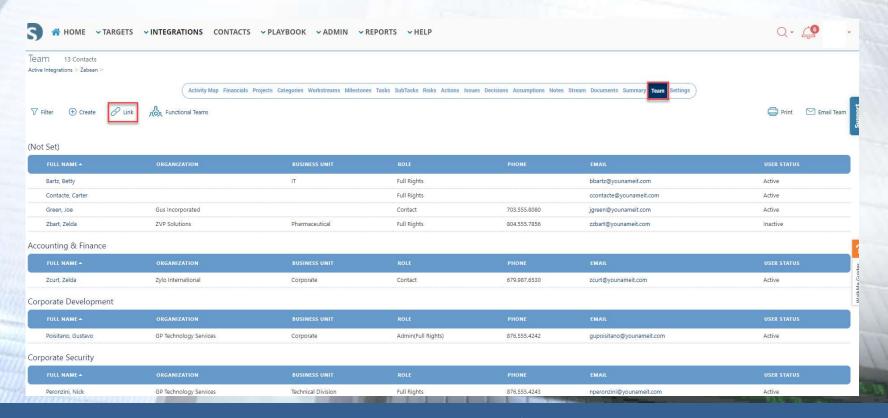
Blue = Closed

Status	Forecast Start Date	Forecast End	Actual Start Date	Actual End Date
On Schedule	Greater than equal to current date	Null	Less than Forecast Start date	Null
On Schedule	Less than Current date	Greater than Current date	Equal to Forecast Start date	Null
On Schedule	Equal to Current date	Equal to or greater than Current date	Equal to Forecast Start date	Null
On Schedule	Less than or equal to Current date	Greater than or equal to Current date	Less than Forecast start date	Null
On Schedule	Equal or greater than current date	Null	Null	Null
On Schedule	Equal or greater than current date	Equal to or greater than Current date	Null	Null
At-Risk	Less than current date	Null	Null	Null
At-Risk	Null	Null	Null	Null
At-Risk	Null	Greater than or equal to current date	Null	Null
At-Risk	Less than current date	Equal to or greater than Current date	Null	Null
At-Risk	Less than current date	Equal to or greater than Current date	Greater than Forecast start date	Null
Delayed	Any date or Null	Less than Current Date	Any date or Null	Null
Closed	Any date or Null	Any date or Null	Any date or Null	Any date other than future date

Module 6 **Managing Your Team**

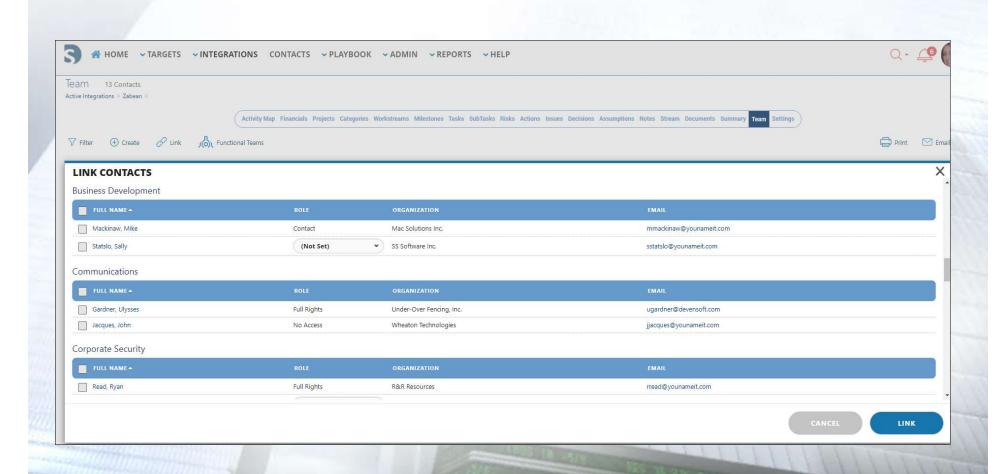
Team Tab

- Displays the Integration team members
- Use the Link button to add more team members
- To remove a Team member, select the name and unlink them from the team



Managing your Team

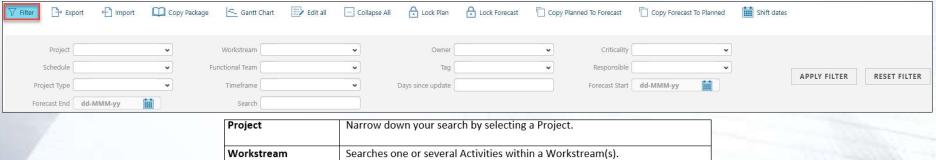




Module 7 **Filtering Data**

Filter Fields and Descriptions





Project	Narrow down your search by selecting a Project.		
Workstream	Searches one or several Activities within a Workstream(s).		
Owner	Searches Activities by Owner.		
Criticality	Searches Activities that are marked as Critical Path, High, Medium or Low.		
Schedule	Searches Activities that are At Risk, Closed, Delayed, or On Schedule.		
Functional Team	Searches Activities by Functional Team.		
Tag	Those Activities that have tags will appear in your search result.		
Responsible	Searches Activities that are assigned to the Responsible party.		
Project Type	Used in Project and Categories to identify certain type of projects if there is a need a need to distinguish between projects.		
Timeframe	Searches on Activities that are due within a certain time period.		
Days since update	Workstream Leads can use this filter to determine what Tasks have not been updated for more than "n" days and send out a Request Update from Task owners. Relevant fields for Request Update are "Dates" and "% Complete."		
Forecast Start	Searches those Activities with the Forecast End Date.		
Forecast End	Searches those Activities with the Forecast Start Date.		
Search	Returns those Activities of the word(s) that was searched.		

Module 8 **Exporting and Importing Data**

Exported Activity Map



1	А В	С	D	E F G H I	J
1	Integration Plan				
2	ID Entity Name	WBS Number 💌 I	lame	💌 Activity 💌 Description 💌 Owner 📉 Responsible 💌 Recent No	te 💌 Planned Start Date 💌
3	2470 Integration		Cookies R Us		-17
4	112849 Project	1.1	M&A Integration		11/19/2020
5	112850 Category	1.1.1	Functional Category		11/19/2020
6	112852 Workstream	1.1.1.2	IT Workstream	Di Lorenzo, Nina	11/19/2020
7	112859 Milestone	1.1.1.2.1	General		11/19/2020
8	112874 Task	1.1.1.2.1	Obtain total number of physical locations including remote sites		11/19/2020
9	112888 Task	1.1.1.2.1	Obtain total number of internal employees along with total number of IT employees		11/19/2020
10	112912 Task	1.1.1.2.1	Obtain existing ISO, PCI, SOC, SOX and other compliance guidelines, diagrams and documentation		11/19/2020
11	112934 Task	1.1.1.2.1	Obtain complete voice network diagrams/documentation		11/19/2020
12	112860 Milestone	1.1.1.2.2	Project Management Office		11/19/2020
13	112869 Task	1.1.1.2.2	Determine if PMO and/or project management methodology exist at acquired company		11/19/2020
14	112884 Task	1.1.1.2.2	Evaluate PMO org structure		11/19/2020
15	112897 Task	1.1.1.2.2	Evaluate PMO tools (i.e. Project Server, etc.)		11/19/2020
16	112861 Milestone	1.1.1.2.3	Service Management		11/19/2020
17	112870 Task	1.1.1.2.3	Determine IT service desk hours of operation including availability of after hours support		11/19/2020
18	112886 Task	1.1.1.2.3	Obtain current IT service desk staffing model		11/19/2020
19	112898 Task	1.1.1.2.3	Identify total number of external facing clients IT service desk supports		11/19/2020
20	112905 Task	1.1.1.2.3	Identify support channels(phone, email, chat, self service, etc.)		11/19/2020
21	112911 Task	1.1.1.2.3	Obtain average monthly customer contacts for all channels		11/19/2020
22	112862 Milestone	1.1.1.2.4	Data Center		11/19/2020
23	112872 Task	1.1.1.2.4	Identify locations of all data centers		11/19/2020
24	112887 Task	1.1.1.2.4	Obtain inventory of all support hardware in each data center including make, model, year, asset tags, sup	port agreements and serial numbers	11/19/2020
25	112895 Task	1.1.1.2.4	Determine physical security of data center including type of entry/security systems		11/19/2020
26	112906 Task	1.1.1.2.4	Identify use of raised flooring and separation of network, power, fiber channel and other cabling		11/19/2020
27	112863 Milestone	1.1.1.2.5	IT Asset Management		11/19/2020
28	112871 Task	1.1.1.2.5	Determine when acquisition will be connected to network to provide access		11/19/2020
29	112881 Task	1.1.1.2.5	Determine IP address ranges for computer hardware (desktops, laptops and servers)		11/19/2020
30	112896 Task	1.1.1.2.5	Determine what software will be retained from acquisition and gather purchased licenses data if available	e	11/19/2020

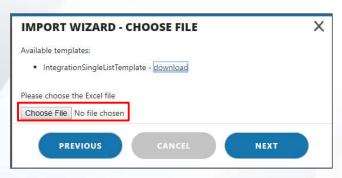
Required fields to complete in Excel:

- 1. Column B Entity Name
- 2. Column D Name
- 3. Column M Forecast Start Date
- 4. Column N Forecast End Date
- 5. Column Q % Complete

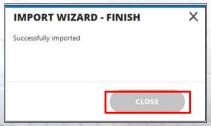
Detailed Exporting instructions can be found in the Customer Support Portal https://support.devensoft.com/a/solutions/articles/5000794161

Activity Map Import Wizard









Detailed Importing instructions can be found in the Customer Support Portal https://support.devensoft.com/a/solutions/articles/5000794643

Summary of Today's Session

- Uploaded project management plans (Package)
- Explored Devensoft's dates
- Managed team members
- Applied shortcut buttons to Activities
- Applied Filters to view and export data
- Exported and imported data

Module 9

